

Complementary power transistors

Features

- Low collector-emitter saturation voltage
- Complementary NPN PNP transistors

Applications

- General purpose
- Audio Amplifier

Description

The devices are manufactured in epitaxial-base planar technology and are suitable for audio, power linear and switching applications.

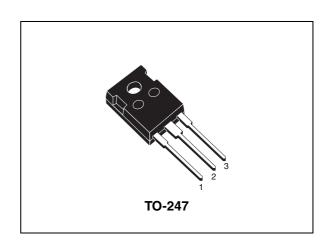


Figure 1. Internal schematic diagrams

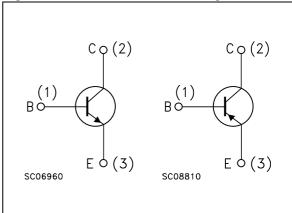


Table 1. Device summary

Order code	Marking	Package	Packaging	
TIP2955	TIP2955	TO-247	tube	
TIP3055	TIP3055	10-247	tube	

www.st.com

Absolute maximun rating TIP2955 - TIP3055

1 Absolute maximun rating

Table 2. Absolute maximum rating

Symbol	Parameter		Value	Unit	
		NPN	TIP3055		
		PNP	TIP2955		
V_{CBO}	Collector-emitter voltage (I _E = 0)		100	V	
V _{CER}	Collector-emitter voltage (R _{BE} = 100 Ω)		70	V	
V _{CEO}	Collector-emitter voltage (I _B = 0)		60	V	
V _{EBO}	Collector-base voltage (I _C = 0)		7	V	
I _C	Collector current		15	Α	
I _B	Base current		7	Α	
P _{tot}	Total dissipation at T _c ≤25°C		90	W	
T _{stg}	Storage temperature		-65 to 150	°C	
T _J	Max. operating junction temperature		150	°C	

Note: For PNP type voltage and current values are negative

TIP2955 - TIP3055 Electrical characteristics

2 Electrical characteristics

 $(T_{case} = 25 \, ^{\circ}C; \, unless \, otherwise \, specified)$

Table 3. Electrical characteristics

Symbol	Parameter	Test co	nditions	Min.	Тур.	Max.	Unit
I _{CEX}	Collector cut-off current (V _{BE} = -1.5 V)	V _{CE} = 100 V V _{CE} = 100 V	T _C = 150 °C			1 5	mA mA
I _{CEO}	Collector cut-off current (I _B = 0)	V _{CE} = 30 V				0.7	mA
I _{EBO}	Emitter cut-off current (I _C = 0)	V _{EB} = 7 V				5	mA
V _{CEO(sus)} ⁽¹⁾	Collector-emitter sustaining voltage (I _B = 0)	I _C = 200 mA		60			V
V _{CER(sus)} ⁽¹⁾	Collector-emitter sustaining voltage ($R_{BE} = 100 \Omega$)	I _C = 200 mA		70			V
V _{CE(sat)} ⁽¹⁾	Collector-emitter saturation voltage	$I_C = 4 A$ $I_C = 10 A$	$I_B = 400 \text{ mA}$ $I_B = 3.3 \text{ A}$			1 3	V V
V _{BE} ⁽¹⁾	Base-emitter voltage	I _C = 4 A	V _{CE} = 4 V			1.8	V
h _{FE} ⁽¹⁾	DC current gain	I _C = 4 A I _C = 10 A	V _{CE} = 4 V V _{CE} = 4 V	20 5		70	

^{1.} Pulse duration = 300 μs, duty cycle ≤1.5%

Note: For PNP type voltage and current values are negative

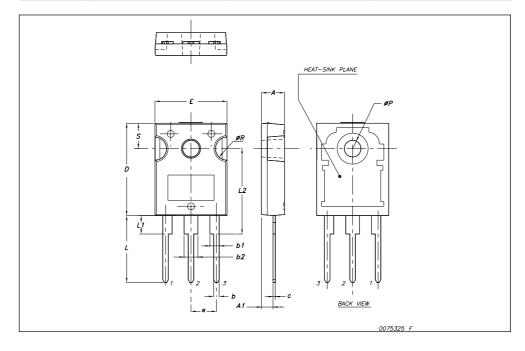
Package mechanical data TIP2955 - TIP3055

3 Package mechanical data

In order to meet environmental requirements, ST offers these devices in ECOPACK® packages. These packages have a Lead-free second level interconnect . The category of second level interconnect is marked on the package and on the inner box label, in compliance with JEDEC Standard JESD97. The maximum ratings related to soldering conditions are also marked on the inner box label. ECOPACK is an ST trademark. ECOPACK specifications are available at: www.st.com

TO-247 Mechanical data

Dim.	mm.				
Diiii.	Min.	Тур	Max.		
Α	4.85		5.15		
A1	2.20		2.60		
b	1.0		1.40		
b1	2.0		2.40		
b2	3.0		3.40		
С	0.40		0.80		
D	19.85		20.15		
Е	15.45		15.75		
е		5.45			
L	14.20		14.80		
L1	3.70		4.30		
L2		18.50			
øΡ	3.55		3.65		
øR	4.50		5.50		
S		5.50			



Revision history TIP2955 - TIP3055

4 Revision history

Table 4. Document revision history

Date	Revision	Changes
30-Aug-1999	4	
10-Jan-2008	5	Package change from TO-218 to TO-247.

Please Read Carefully:

Information in this document is provided solely in connection with ST products. STMicroelectronics NV and its subsidiaries ("ST") reserve the right to make changes, corrections, modifications or improvements, to this document, and the products and services described herein at any time, without notice.

All ST products are sold pursuant to ST's terms and conditions of sale.

Purchasers are solely responsible for the choice, selection and use of the ST products and services described herein, and ST assumes no liability whatsoever relating to the choice, selection or use of the ST products and services described herein.

No license, express or implied, by estoppel or otherwise, to any intellectual property rights is granted under this document. If any part of this document refers to any third party products or services it shall not be deemed a license grant by ST for the use of such third party products or services, or any intellectual property contained therein or considered as a warranty covering the use in any manner whatsoever of such third party products or services or any intellectual property contained therein.

UNLESS OTHERWISE SET FORTH IN ST'S TERMS AND CONDITIONS OF SALE ST DISCLAIMS ANY EXPRESS OR IMPLIED WARRANTY WITH RESPECT TO THE USE AND/OR SALE OF ST PRODUCTS INCLUDING WITHOUT LIMITATION IMPLIED WARRANTIES OF MERCHANTABILITY, FITNESS FOR A PARTICULAR PURPOSE (AND THEIR EQUIVALENTS UNDER THE LAWS OF ANY JURISDICTION), OR INFRINGEMENT OF ANY PATENT, COPYRIGHT OR OTHER INTELLECTUAL PROPERTY RIGHT.

UNLESS EXPRESSLY APPROVED IN WRITING BY AN AUTHORIZE REPRESENTATIVE OF ST, ST PRODUCTS ARE NOT RECOMMENDED, AUTHORIZED OR WARRANTED FOR USE IN MILITARY, AIR CRAFT, SPACE, LIFE SAVING, OR LIFE SUSTAINING APPLICATIONS, NOR IN PRODUCTS OR SYSTEMS, WHERE FAILURE OR MALFUNCTION MAY RESULT IN PERSONAL INJURY, DEATH, OR SEVERE PROPERTY OR ENVIRONMENTAL DAMAGE. ST PRODUCTS WHICH ARE NOT SPECIFIED AS "AUTOMOTIVE GRADE" MAY ONLY BE USED IN AUTOMOTIVE APPLICATIONS AT USER'S OWN RISK.

Resale of ST products with provisions different from the statements and/or technical features set forth in this document shall immediately void any warranty granted by ST for the ST product or service described herein and shall not create or extend in any manner whatsoever, any liability of ST.

ST and the ST logo are trademarks or registered trademarks of ST in various countries.

Information in this document supersedes and replaces all information previously supplied.

The ST logo is a registered trademark of STMicroelectronics. All other names are the property of their respective owners.

© 2008 STMicroelectronics - All rights reserved

STMicroelectronics group of companies

Australia - Belgium - Brazil - Canada - China - Czech Republic - Finland - France - Germany - Hong Kong - India - Israel - Italy - Japan - Malaysia - Malta - Morocco - Singapore - Spain - Sweden - Switzerland - United Kingdom - United States of America

www.st.com



Mouser Electronics

Authorized Distributor

Click to View Pricing, Inventory, Delivery & Lifecycle Information:

STMicroelectronics:

TIP2955 TIP3055