

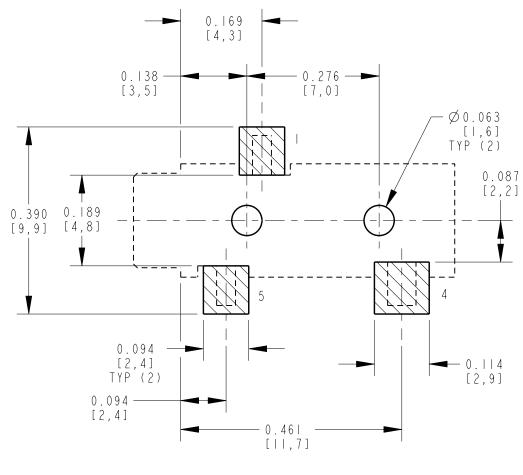
 \rightarrow

- I. ALL DIMENSIONS ARE REFERENCE.
- 2. MATERIALS:

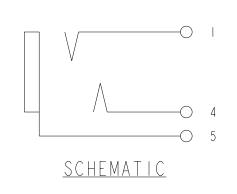
HOUSING: THERMOPLASTIC, BLACK

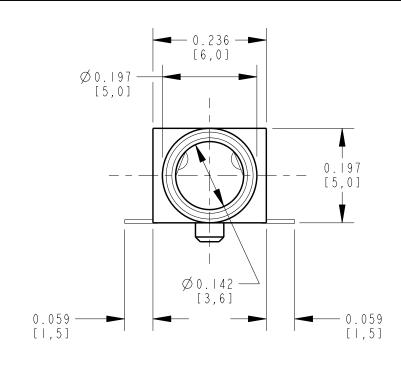
TERMINALS: COPPER ALLOY, GOLD PLATED (B)

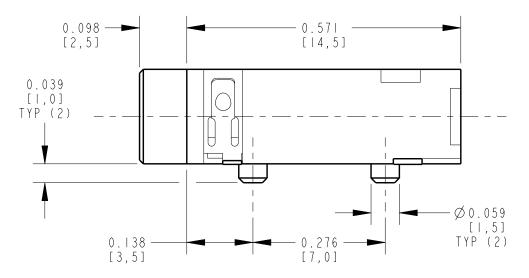
- 3. SUPPLIED ON TAPE AND REEL, SEE SHEET 2.
- 4. THIS PRODUCT IS ROHS COMPLIANT.

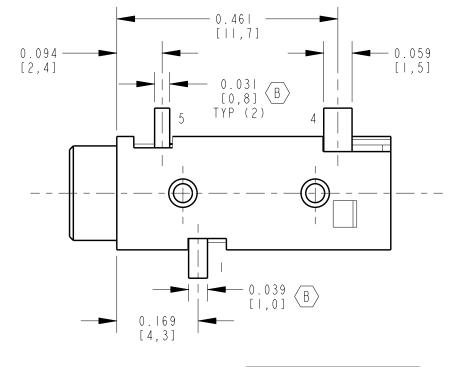


PCB LAYOUT COMPONENT SIDE









CUSTOMER DRAWING

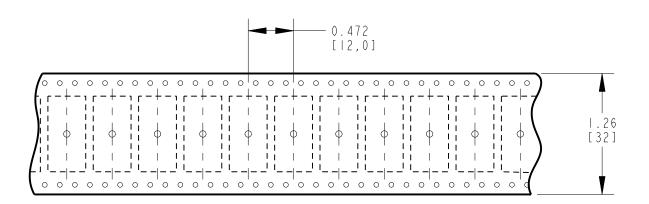
					STAR SYMBOL DENOTES CRITICAL DIMENSION	THIS DRAWING DESCRIBES A DESIGN CONSIDERED PROPRIETARY IN NATURE, DEVELOPED AND MANUFACTURED BY SWITCHCRAFT INC. AND IS RELEASED ON A CONFIDENTIAL BASIS FOR IDENTIFICATION PURPOSES ONLY.						
					UNLESS OTHERWISE SPECIFIED	SIZE	W	IDTH	MULT	LBS/M	TEMPE	R
					I. ALL DIMENSIONS IN INCHES -TWO PLACE DECIMALS ±0.0	FINISH				MATERIAL	-	
D	27337	7-30-14	TO	TJK	-THREE PLACE DECIMALS ±0.005	SPEC No.				SPEC No.		
С	26972	6-20-12	ТО	TJK	-ALL DIA. CONCENTRIC WITHIN 0.005 T.I.R.	FIRST U	ISED O		SCALE NONE		___\	ு(ச ு®
В	26514	3-25-10	RS	TJK	12. FEATURES ON THE SAME CENTERLINE MUST BE ALIGNED WITHIN ±0.002	DATE DRAWN	ВҮ	CHKD	APVD		וושלט	
А	25182	1-13-06	JL	GG	3. REMOVE ALL BURRS	13 - Jan - 06	JL	GG 1-13-06	GG - 3-06	SHEET	OF	2
REV	ECO NUMBER	DATE	ВҮ	APVD		NAME 3	5MM	PHONE JACI		PART No.		REV
REVISIONS			1	DO NOT SCALE DRAWING	SURFACE MOUNT, ROHS			35RASMT2B	HNTR>	()		

A: CARRIER SIZE

I. DETAIL SIZES REFERENCE: EIA-481

2. SPECIFICATION: 32 MM X 12 MM

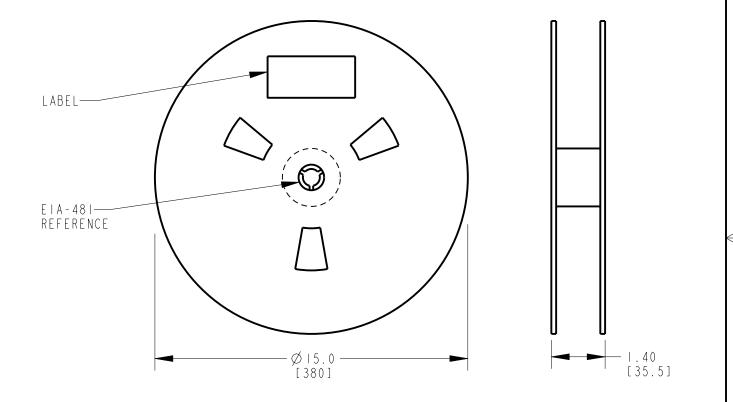
3. COVER TAPE: SPECIFICATION ATTACHED (CONDUCTIVE)



B: REEL SIZE

I. QUANTITY: 1000 PCS/REEL BCD

2. MATERIAL: THERMOPLASTIC



(CUSTOMER DRAWING)

SCALE NONE DATE DRAWN	Swilcheraft*						
13-Jan-06	SHEET 2 OF 2						
DRAWN BY	PART No.	REV					
JL	35RASMT2BHNTRX	\square					

B

Mouser Electronics

Authorized Distributor

Click to View Pricing, Inventory, Delivery & Lifecycle Information:

Switchcraft: 35RASMT2BHNTRX